Small (q-1) expansion of the Tsallis distribution and study of particle spectra at LHC

Trambak Bhattacharyya¹, Jean Cleymans¹, Arvind Khuntia², Pooja Pareek², Raghunath Sahoo²

E-mail: trambak.bhattacharyya@uct.ac.za

Abstract. The fact that in most of the fits to the hadronic spectra the Tsallis q parameter is close to 1, enables us to expand the Tsallis distribution in the Taylor's series of (q-1). Tsallis thermodynamics has been studied with the help of this expansion and the particle spectra have been fitted. Also, the effect of the inclusion of the collective flow in Tsallis distribution has been investigated.

1. Introduction

The transverse momentum distributions of hadrons at high energies is very often described by the Tsallis distribution [1]. The PHENIX and STAR collaborations [2, 3] at the Relativistic Heavy Ion Collider (RHIC) at BNL and by the ALICE, ATLAS and CMS collaborations [4, 5, 6, 7, 8] at the Large Hadron Collider (LHC) at CERN have made extensive use of this non-extensive distribution. The Tsallis distribution has been very successful in explaining the experimental transverse momentum distribution, longitudinal momentum fraction distribution as well as the rapidity distribution of hadrons from e^+e^- as well as p-p collisions [9, 10, 11, 12, 13, 14, 15]. Here we use a thermodynamically consistent form of the Tsallis distribution, described in detail in [16, 17].

The relevant thermodynamic quantities can be written as integrals over the following distribution function:

$$f = \left[1 + (q-1)\frac{E-\mu}{T}\right]^{-\frac{1}{q-1}}.$$
 (1)

Although the q and the T parameter were shown to be consistent for all the particle species [15, 17], the studies [18, 19] leave ample room to scrutinize this conclusion.

SA Institute of Physics

¹ UCT-CERN Research Centre and Department of Physics, University of Cape Town, Rondebosch 7701, South Africa;

 $^{^2}$ Discipline of Physics, School of Basic Sciences, Indian Institute of Technology Indore, M.P. 452020, India;

2. Review of Tsallis thermodynamics and its application to high-energy physics

The entropy density, s, particle number density, n, energy density, ϵ , and the pressure, P in Tsallis thermodynamics are given by [17],

$$s = -g \int \frac{d^3p}{(2\pi)^3} [f^q \ln_q f - f], \quad n = g \int \frac{d^3p}{(2\pi)^3} f^q,$$

$$\epsilon = g \int \frac{d^3p}{(2\pi)^3} E f^q, \quad P = g \int \frac{d^3p}{(2\pi)^3} \frac{p^2}{3E} f^q.$$
(2)

where g is the degeneracy factor. The \ln_q function appearing in Eq. 2 is often referred to as q logarithm and is defined by

$$\ln_q(x) \equiv \frac{x^{1-q} - 1}{1 - q}.$$

The first and second laws of thermodynamics lead to the following two differential relations:

$$d\epsilon = T \ ds + \mu \ dn, \tag{3}$$

$$dP = s \ dT + n \ d\mu. \tag{4}$$

where, s = S/V and n = N/V are the entropy and particle number densities, respectively (V is the volume).

It is seen that if we use f^q instead of f to define the thermodynamic variables, the above equations satisfy the thermodynamic consistency conditions which require that the following relations are satisfied:

$$T = \frac{\partial \epsilon}{\partial s}\Big|_{n}, \quad \mu = \frac{\partial \epsilon}{\partial n}\Big|_{s}, \quad n = \frac{\partial P}{\partial \mu}\Big|_{T}, \quad s = \frac{\partial P}{\partial T}\Big|_{\mu}. \tag{5}$$

The first equality in Eq. 5, in particular, shows that the variable T appearing in Eq. 1 can indeed be identified as a thermodynamic temperature and is more than just another parameter. It is straightforward to show that these relations are indeed satisfied [17].

Based on the above expressions the particle distribution can be rewritten, using variables appropriate for high-energy physics as

$$\frac{dN}{dp_T dy} = \frac{gV}{(2\pi)^2} p_T m_T \left(1 + (q-1) \frac{m_T}{T} \right)^{-\frac{q}{q-1}}$$
 (6)

at chemical potential $\mu = 0$ and rapidity y = 0.

3. Taylor expansion of the Tsallis distribution and thermodynamic variables

In all fits to the experimental data (transverse momentum spectra, for example) the value of q is very close to 1 and hence, for analytical simplicity, we can expand the Tsallis distribution in a Taylor's series of (q-1). The Taylor's expansion is given by (up to oder $(q-1)^2$) [20]:

$$\left[1 + (q-1)\frac{E-\mu}{T}\right]^{-\frac{q}{q-1}} \simeq e^{-\frac{E-\mu}{T}} \left\{1 + (q-1)\frac{1}{2}\frac{E-\mu}{T}\left(-2 + \frac{E-\mu}{T}\right) + \frac{(q-1)^2}{2!}\frac{1}{12}\left[\frac{E-\mu}{T}\right]^2 \left[24 - 20\frac{E-\mu}{T} + 3\left(\frac{E-\mu}{T}\right)^2\right]\right\}$$
(7)

The thermodynamic variables keeping up to O(q-1) of the expansion in Eq. 7 are calculated below:

3.1. Number density

The particle density in Tsallis thermodynamics is given to first order in (q-1) by the following expression:

$$n \approx n^B + (q - 1)n^1 \tag{8}$$

where n^B is the standard Boltzmann result for the particle density:

$$n^{B} = \frac{g}{2\pi^{2}} e^{\frac{\mu}{T}} T^{3} a^{2} K_{2}(a), \tag{9}$$

with $a \equiv m/T$, and the first order expression in q-1 is given by

$$n^{1} = \frac{ge^{\frac{\mu}{T}}T^{3}}{4\pi^{2}} \left[-6a^{2}K_{2}(a) - 2a^{3}K_{1}(a) - 4a^{2}bK_{2}(a) + 3a^{3}K_{3}(a) + a^{4}K_{2}(a) + a^{2}b^{2}K_{2}(a) - 2a^{3}bK_{1}(a) \right].$$

$$(10)$$

where K_n are the modified Bessel's function of second kind.

3.2. Energy density

$$\epsilon \approx \epsilon^{B} + (q - 1)\epsilon^{1}; \quad \epsilon^{B} = \frac{ge^{\frac{\mu}{T}}T^{4}}{2\pi^{2}} (3a^{2}K_{2}(a) + a^{3}K_{1}(a))$$

$$\epsilon^{1} = \frac{ge^{\frac{\mu}{T}}T^{4}}{4\pi^{2}} \left[9a^{3}K_{3}(a) + 4a^{4}K_{2}(a) + a^{5}K_{1}(a) + 2b\left(3a^{2}K_{2}(a) + a^{3}K_{1}(a) - 3a^{3}K_{3}(a) + a^{4}K_{2}(a) \right) b^{2} \left(3a^{2}K_{2}(a) + a^{3}K_{1}(a) \right) \right]. (11)$$

3.3. Pressure

Finally, the pressure is given by

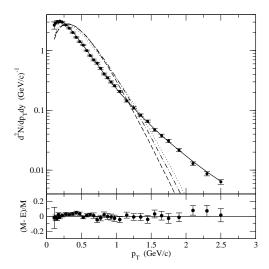
$$P \approx P^{B} + (q-1)P^{1}; \quad P^{B} = \frac{ge^{\frac{\mu}{T}}T^{4}a^{2}K_{2}(a)}{2\pi^{2}}$$

$$P^{1} = \frac{ge^{\frac{\mu}{T}}T^{4}}{4\pi^{2}} \left[a^{4}K_{2}(a) + 3a^{3}K_{3}(a) - 2a^{3}bK_{3}(a) + a^{2}b^{2}K_{2}(a) + 2a^{2}bK_{2}(a) \right]. \quad (12)$$

4. Description of the experimental data

In Fig. 1 we show fits to the transverse momentum distribution of π^+ in p-p collisions at 900 GeV. For the Tsallis distribution (solid line) the parameters T=70.8 MeV, q=1.1474. The volume parameter V corresponds to a spherical radius of 4.81 fm. For the Boltzmann distribution (dashed line) the parameters T=150.2 MeV, while the radius used to determine the volume was fixed at a value of 2.65 fm. For the fit using the Boltzmann distribution and the first order term in (q-1) (dashed-dotted line) the values are T=138.4 MeV, q=1.035 while the radius is given by 2.80 fm. In the last case corresponding to Boltzmann plus first and second orders in (q-1) (dotted line) one has T=121.2 MeV, q=1.065 and a radius of 3.09 fm. As is well-known and evident, the fit using the Tsallis distribution is very good.

ISBN: 978-0-620-77094-1



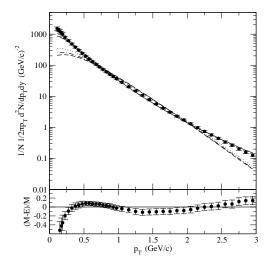


Figure 1. Fits to the normalized differential yields of π^+ as measured by the ALICE collaboration in p-p collisions at $\sqrt{s}=0.9$ TeV [5] fitted with the Tsallis (solid line) and Boltzmann distributions (dashed line). Also shown are fits with the Tsallis distribution keeping terms to first (dash-dotted line) and second order in (q-1) (dotted line). The lower part of the figure shows the difference between model (M) and experiment (E) normalized to the model (M) values.

Figure 2. Fits to the normalized differential π^- yields as measured by the ALICE collaboration in (0-5)% Pb-Pb collisions at $\sqrt{s_{\mathrm{NN}}}=2.76$ TeV [6] fitted with the Tsallis (solid line) and Boltzmann distributions (dashed line). Also shown are fits with the Tsallis distribution keeping terms to first (dash-dotted line) and second order in (q-1) (dotted line). The lower part of the figure shows the difference between model (M) and experiment (E) normalized to the model (M) values.

In Fig. 2 we show fits to the normalized differential π^- yields in (0-5)% Pb-Pb collisions at $\sqrt{s_{\rm NN}}=2.76$ TeV as measured by the ALICE collaboration [6] with the Tsallis (solid line) and Boltzmann distributions (dashed line). Fits with the Tsallis distribution keeping terms to first order (dash-dotted line) and second order in (q-1) (dotted line) are also shown. The lower part of the figure shows the difference between the Tsallis distribution (M) and experiment (E). It is clear that the best fit is achieved with the full Tsallis distribution, whereas, using the Boltzmann distribution the description is not good. Successive corrections in (q-1) improve the description. There is a clear deviation at very low transverse momentum (below 0.5 GeV) and also at higher values above 2.75 GeV.

5. Inclusion of Flow to First Order in (q-1)

With a view to see whether the inclusion of flow could improve the description of the transverse momentum distributions obtained in Pb-Pb collisions, we have included a constant flow velocity, v. We use the following ansatz (in cylindrical polar coordinates) for introducing flow inside our calculations:

$$p^{\mu} = (m_T \cosh y, \ p_T \cos \phi, \ p_T \sin \phi, \ m_T \sinh y) \tag{13}$$

$$u^{\mu} = (\gamma \cosh \zeta, \, \gamma v \cos \alpha, \, \gamma v \sin \alpha, \, \gamma \sinh \zeta) \tag{14}$$

where $(\zeta)y$ is the (space-time)rapidity of particles (fluid-element) and v is the velocity of fluid. Now, to include flow inside the Tsallis distribution, we replace $E \to p^{\mu}u_{\mu}$. The dot product

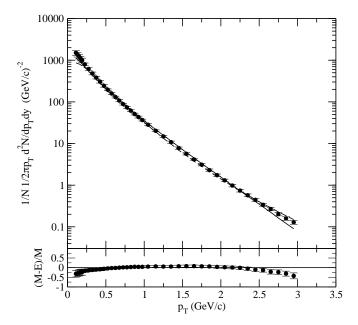


Figure 3. Fits to the normalized differential π^- yields as measured by the ALICE collaboration in (0-5)% Pb-Pb collisions at $\sqrt{s_{\mathrm{NN}}}=2.76$ TeV [6]. The fit with the Tsallis distribution including flow keeping terms to first order in (q-1) (dashed line). The flow velocity is fixed at v=0.609, with T=146 MeV, q=1.030 and the radius of the volume is R=29.8 fm. The solid line is the Tsallis distribution without flow as given in Fig. 2. The lower part of the figure shows the difference between model (M), i.e. Tsallis with flow up to first order in (q-1), and experiment (E) normalized to the model (M) values.

then becomes,

$$p^{\mu}u_{\mu} = \gamma m_{T} \cosh(y - \zeta) - \gamma v p_{T} \cos(\phi - \alpha) \tag{15}$$

Now putting Eq. 15 in a Taylor's expansion of Eq. 6 up to $\mathcal{O}(q-1)$ and integrating over ϕ and ζ , for space-like freeze-out surfaces, the invariant yield is given by the following formula

$$\frac{1}{p_T} \frac{dN}{dp_T dy} = \frac{gV}{(2\pi)^2} \left\{ 2T[rI_0(s)K_1(r) - sI_1(s)K_0(r)] - (q-1)Tr^2I_0(s)[K_0(r) + K_2(r)] \right. \\
+ 4(q-1) TrsI_1(s)K_1(r) - (q-1)Ts^2K_0(r)[I_0(s) + I_2(s)] \\
+ \frac{(q-1)}{4}Tr^3I_0(s)[K_3(r) + 3K_1(r)] - \frac{3(q-1)}{2}Tr^2s[K_2(r) + K_0(r)]I_1(s) \\
+ \frac{3(q-1)}{2}Ts^2r[I_0(s) + I_2(s)]K_1(r) - \frac{(q-1)}{4}Ts^3[I_3(s) + 3I_1(s)]K_0(r) \right\} (16)$$

where

$$r \equiv \frac{\gamma m_T}{T}; \quad s \equiv \frac{\gamma v p_T}{T}. \tag{17}$$

 $I_n(s)$ and $K_n(r)$ are the modified Bessel functions of the first and second kind. In this formula, the freeze-out surface has been considered to be space-like and so the integration over the freeze-out surface turns out to be trivial. For a more detailed treatment of the freeze-out surface in this context, readers are referred to Ref. [21].

The comparison between model and experiment is quite good with notable deviations at small values of the transverse momentum p_T and again above values of 2.5 GeV (see Fig. 3). These could easily be attributed to the coarse way of treating transverse flow. More detailed investigations have been carried out in [18].

6. Summary and Conclusion

Fits to the particle spectra using the Taylor's expansion are limited to certain ranges of transverse momentum. This may be attributed to the fact that there are certain constraints on the values q, E and T take for these expansions to be valid. Hence, we need to carry out more rigorous treatments to find out exact analytical forms of the Tsallis thermodynamic variables.

Acknowledgments

TB acknowledges the support of IIT Indore, India.

References

- [1] Tsallis C 1988 J. Statist. Phys. 52 479
- [2] Abelev B I et al. (STAR collaboration) 2007 Phys. Rev. C 75 064901
- [3] Adare A et al. (PHENIX collaboration) 2011 Phys. Rev. D 83 052004
- [4] Aamodt K et al. (ALICE collaboration) 2010 Phys. Lett. B 693 53
- [5] Aamodt K et al. (ALICE collaboration) 2011 Eur. Phys. J C 71 1655
- [6] Abelev B et al. (ALICE collaboration) 2012, Phys. Rev. Letts. 109 252301
- [7] Khachatryan V et al. (CMS collaboration) 2010 J. of High Eng. Phys. 02 041
- [8] Aad G et al. (ATLAS collaboration) 2011 New J. Phys. 13 053033
- [9] Bediaga I, Curado E M F and Miranda J M de 2000 Physica A 286 156.
- [10] Wilk G and Włodarczyk Z 2015 Acta Phys. Polon. B 46 1103
- [11] Ürmössy K, Barnaföldi G G and Biró T S 2011 Phys. Lett. B $\,$ 701 111
- [12] Ürmössy K, Barnaföldi G G, and Biró T S 2012 Phys. Lett. B 718 125.
- [13] Khandai P K, Sett P, Shukla P and Singh V 2013 Int. Jour. Mod. Phys. A 28 1350066
- [14] Li B -C, Wang Y -Z and Liu F -H 2013 Phys. Lett. B 725 352
- [15] Marques L, Clevmans J and Deppman A 2015 Phys. Rev. D 91 054025
- [16] Cleymans J and Worku D 2012 2012 J. Phys. G $\bf 39$ 025006
- [17] Cleymans J and Worku D 2012 Eur. Phys. Jour. A 48 160
- [18] Tang Z, Xu Y, Ruan L, van Buren G, Wang F and Xu Z 2009 Phys. Rev. C 79 051901(R)
- [19] Biró T S, Pürcsell G and Ürmössy K 2009 Eur. Phys. J. A 40 325
- [20] Bhattacharyya T, Cleymans J, Khuntia A, Pareek P and Sahoo R 2016 Eur. Phys. J A 52 30

ISBN: 978-0-620-77094-1

[21] Ürmössy K and Biró T S 2010 Phys. Lett. B 689 14