The global Gender Gap project: fair treatment, and some recommendations for South Africa

I M A Gledhill^{1,5,6}, G Butcher², S Ponce-Dawson³, R Ivie⁴ and S White⁴

¹Flow Research Unit, School of Mechanical, Industrial and Aeronautical Engineering, Wits University, South Africa

E-mail: Igle.Gledhill@wits.ac.za

² Space Research Centre, Department of Physics and Astronomy, University of Leicester, United Kingdom

³ Departamento de Física, Facultad de Ciencias Exactas y Naturales, Universidad de Buenos Aires, and Instituto de Física de Buenos Aires (Consejo Nacional de Investigaciones Científicas y Técnicas), Argentina

⁴ Statistical Research Center, American Institute of Physics, College Park, Maryland, United States of America

Abstract. This short paper describes selected results from an international project on the gender gap in science, with a focus on fair treatment at work in physics in South Africa. The three-year project was a collaboration of eight international unions, including the International Union of Pure and Applied Physics, and three global organisations. Among the tasks was a worldwide survey, to which there were 32 346 respondents. The most significant difference was seen in reporting on sexual harassment, with 29% of women and 2% of men in physics indicating that they personally encountered sexual harassment at school or work. In physics there is a significant gender gap in response to the statement "My employer treats everyone fairly", with which 62% of women and 73% of men agreed. Recommendations from the final project conference offered to combat harassment include significantly improved campus security for women, to which we add the development of a culture in physics that combats harassment and violence. In terms of fairness at work, several recommendations from the conference are offered. These include replacing the usual method of assessing an individual's output by counting published papers by nomination of their best papers. We also recommend recognising the contributions of men in attaining gender equality in physics.

1. Introduction

The design of initiatives for reducing the gender gap should be based on evidence. The resolution on which the International Union of Pure and Applied Physics (IUPAP) Working Group on Women in Physics was founded was to "to survey the situation of women physicists in IUPAP member countries, to analyze and report the data collected along with suggestions on how to improve the situation...". A major step in this direction was the Global Survey of Physicists of 2010 [1].

However, changes occur in the global academic, scientific and social environment, and in 2016 a successful application was made to the International Science Council for the project "A Global

⁵ This project was funded as described in the Acknowledgements

⁶ To whom all correspondence should be addressed

Approach to the Gender Gap in Mathematical, Computing, and Natural Sciences: How to Measure It, How to Reduce It?". This project disaggregated results across the disciplines involved, and across geographical regions. The aim of this paper is to consider selected responses relevant to fair treatment, relevant to physics and to Africa and South Africa, and to prioritise recommendations which are relevant to the physics community of practice.

1.1. The Gender Gap project and the South African context

The project involved eight international unions: mathematics (lead partner), chemistry (co-lead), physics through IUPAP, astronomy, industrial and applied mathematics, biosciences, history and philosophy of science, and computing machinery, together with three international organisations: UNESCO, GenderInSITE, and OWSD⁷. The project undertook three tasks: a global survey, a databacked study of publication patterns, and the collection of initiatives known to have successfully addressed the gender gap in science [2]. An important aspect was the collaboration of social scientists and mathematical, computing, and natural scientists.

In terms of the South African context, is said that South African women experience the highest levels of Gender-Based Violence (GBV) in the world (Dlamini, 2021 [3]). Many positive actions have been taken, but the problem persists. In an environment and context where GBV is so prevalent, and femicide and assault have occurred at universities, it is important to take note of data that may indicate whether sexual harassment takes place in the workplace of physicists.

The South African physics community has taken a highly participative view of its own transformation. This ranges from the community prompting of a nation-wide review when the discipline was in crisis [4], to the generation of a benchmark curriculum statement in which all physics departments in the country participated, to transformative actions in terms of race and gender. Although a specific study was not found in the literature, it is possible that a strong physics identity [5] may exist among many South African physicists. A physics identity is understood as a self-view that includes recognition within the community, self-efficacy, and self-determination. Such a self-view may be helpful both in countering harassment, and in refraining from harassing.

2. Methodology: Gender Gap project

The methodology of the Global Survey is described by Ivie and White, 2020 [6]. The term "gender gap" describes any difference "between women and men in terms of their levels of participation, access, rights, remuneration or benefits" [7]. The questionnaire was based largely on the previously used Global Survey of Physicists [1] and the UNESCO SAGA⁸ framework [6]. Questionnaire design workshops were held.where, when? more details! Among the dimensions investigated were contrasts across disciplines, regions, and Human Development Index (HDI) [8]. Given the global nature of the survey, the snowball sampling method was used briefly describe the method.. There are therefore important limitations, such as ? of analysis and interpretation, and the findings only indicate trends for respondents, not for the overall population, what does this mean?

Ivie and White [6] conducted multivariate analyses that allow the inclusion of potential confounding factors, such as HDI, employment sector, discipline, geographic region, and age. Because of the large number of models tested, a difference was considered statistically significant if the *p*-value⁹ for the test statistic was less than 0.002. The methodology is not clear: how data was collected, number of participants(can be seen below, under responses), description of participants (cohort), the questionnaire used, etc. to be provided.

⁷ IMU, the International Mathematical Union; IUPAC, the International Union of Pure and Applied Chemistry; IUPAP; IAU, the International Astronomical Union; ICIAM, the International Council of Industrial and Applied Mathematics; IUBS, the International Union of Biological Sciences; IUHPST, the International Union of History and Philosophy of Science and Technology; ACM, the Association for Computing Machinery; UNESCO, the United Nations Educational, Scientific and Cultural Organisation; GenderInSITE, Gender in Science, Innovation, Technology and Engineering and OWSD, the Organisation of Women in Science for the Developing World.

⁸ UNESCO STEM and Gender Advancement; STEM: Science, Technology, Engineering and Mathematics

⁹ Probability that the dependent variable of interest is 1 in a binary test.

3. Responses

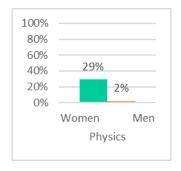
The total number of respondents were as 32 346, identifying themselves as from 150 countries. In physics 7 570 responses were received. In astronomy 2 597 responses were received. In Africa, the total response from all disciplines was 1 265, of whom 61% identified themselves as women and 39% as men. This response was somewhat disappointing in view of the fact that the African workshop discussed distribution methods. Given these numbers it is not worthwhile to disaggregate physics in terms of Africa or South Africa.

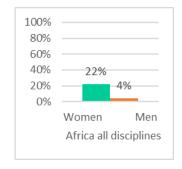
In the following figures and tables, green and orange indicate that a statistically significant gender gap was found in the multivariate model which accounts for confounding factors including age, geographic region, employment sector, HDI, and academic discipline. The results quoted in sections 3.1 to 3.3 are among those published to date [6]. These specific results were selected for a short paper as potentially illustrative for South Africa in exploring fair treatment at work, in the context of a country plagued by gender violence, but in which the physics community is seeking active transformation in terms of gender.

3.1. Harassment

For the question "Have you ever encountered sexual harassment at school or work?", responses for "yes, it happened to me" are shown in figure 1.

Given these data, it is likely that women in physics in Africa are likely to encounter sexual harassment more frequently than men. Global figures for astronomy, considered as a separate discipline, were 30% for women and 3% for men. Further analysis has recently been published [9] which provides comparison of the data on harassment across the dimensions of discipline, region, HDI and employment. The data show a concern??? that women in physics are experiencing harassment. This sentence making no sense





- (a) Physics discipline, global
- (b) Africa, all disciplines

Figure 1. Respondents indicating that they personally encountered sexual harassment at school or work.

3.2. Fair treatment in the Doctoral Programme and in the Workplace

Table 1 shows respondents' agreement with statements [6] about the doctoral programme and the workplace. In a separate question, respondents from physics were more likely to agree that they had respectful co-workers than any of the other disciplines studied Is "other disciplines" you mentioned as "Africa" in table 1?.

In the analysis for the region Africa, it is possible that a significant gender gap was not identified either due to the relatively small number of respondents, or due to a relatively small existing gender gap. To investigate this, we show the results for countries with HDI \geq 0.7 ("high HDI") and those with HDI \leq 0.7 "lower HDI" (table 2). South Africa, at the time of the study, had HDI = 0.704.

Table 1. Responses to questions on fair treatment in terms of Physics and Africa What is the meaning

Statement Dimension Neutral Disagree Agree w w w m m "My program treated everyone fairly" 76% 19% 14% 18% Physics 63% 11% 62% 22% Africa 65% 18% 18% 16% "My employer treats everyone fairly" 62% 73% 17% 14% 22% 14% Physics 53% 60% 20% 15% 27% 21% Africa 68% 12% 15% Physics 79% 16% 9% "Mv co-workers are respectful everyone" Africa 68% 70% 15% 15% 17% 15%

Table 2. Responses to questions on fair treatment in terms of Human Development Index.

| Statement | HDI | Agree | | Neutral | | Disagree | |
|--------------------------------------|-------|-------|-----|---------|-----|----------|-----|
| | | W | m | W | m | W | m |
| "My program treated everyone fairly" | High | 62% | 74% | 18% | 14% | 20% | 12% |
| | Lower | 64% | 70% | 19% | 17% | 18% | 13% |
| "My employer treats everyone fairly" | High | 60% | 71% | 17% | 15% | 23% | 15% |
| | Lower | 52% | 60% | 21% | 19% | 28% | 21% |
| "My co-workers are respectful of | High | 68% | 78% | 14% | 12% | 18% | 10% |
| everyone" | Lower | 61% | 69% | 19% | 18% | 21% | 13% |

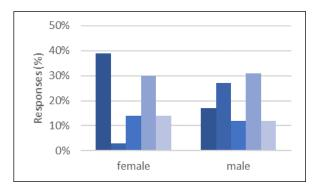
A significant gender gap explain gender gap with your data! exists in both high HDI and in lower HDI countries in terms of responses of fair treatment at work, and respect between co-workers. Because over 80% of African countries fall in the lower HDI category, this may be indicative of a gender gap in Africa.

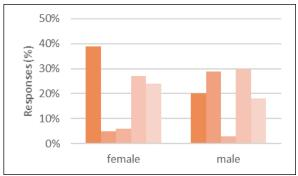
3.3. Access to resources

Access to resources was considered through a series of questions covering office space, laboratory space, equipment, travel funds, clerical (administrative) support, employees or students, computing capability, technical support, access to data, access to scientific literature, and support as a working parent. While detailed data exist for each of these resources, a simple single proxy is the average number of these resources available. In the global study of all disciplines, the average number of the listed resources per year for women is 7.2 and for men is 7.6, with a statistically significant gender gap in the multivariate model accounting for confounding factors including age, geographic region, employment sector, academic discipline, and HDI. A difference of this kind has an effect of cumulative disadvantage [10] that grows exponentially over the years of a career, as well as providing a source of discouragement. no evidence provided to substanciate the claim.

3.4. Housework

Further light may be thrown on fair treatment and work-life balance among physicists by a question asked both in the global survey of physicists [1] and the global survey of scientists [6, 13no 13]: "Who is responsible for the majority of the housekeeping in your household?" Responses are shown in figure 2. Because the 2010 survey used HDI > 0.8 as the cut-off to distinguish very highly developed countries from less developed, we have used the same cut-off in Figure 2. All countries in Africa had HDI < 0.8. It is possible that more men in physics may be undertaking slightly more household work themselves in 2018 than in 2010 (the years of the surveys). However, it is difficult to be certain because the same respondents did not necessarily answer both surveys. Did not mention any thing about two surveys in Methodology! There appears to be more employment of domestic workers apparent in the 2018 survey.





■ myself ■ my spouse or partner ■ other family members ■ shared equally by family members ■ employed domestic workers

(a) 2010 Physicists, HDI < 0.8 [1]

(b) 2018 Physicists, HDI < 0.8 [13]

Figure 2. Household work in responses from physicists only. Dark to light shades indicate the same responses in (b) as in (a). The bar graph is not easy to follow due to the colouring. The legents are not shown for RHS graph, only blue..

4. Conclusions and recommendations

We have shown some results which are relevant to fair treatment of physicists and of people in Africa from the Gender Gap project global survey of scientists. About a quarter of women in physics (29%) and in Africa (22%) report that they have encountered sexual harassment at first hand at school or at work. Given South Africa's history of gender-based violence, it is critical to overcome this problem, or to pre-empt it. The Gender Gap book contains a number of recommendations made at the final conference [2], from which, in the South African context, we select improved provision of safety for women on campus and at work, especially in circumstances where wi-fi is needed for study. The provision of both physical safety, and reliable bandwidth, in libraries, laboratories, offices and residences is vital in protecting women without compromising their education or work. From the same source, we recommend an ombudsperson, within universities or companies, who is a woman. Given the transformative nature of the physics community in South Africa and the concept of physics identity, we recommend "building a culture within physics" what is the meaning? that combats harassment and violence of any kind.

It is heartening to note that in the survey of multiple disciplines, physicists reported the highest levels of respect from their colleagues. At the same time, women in physics are less likely than men to report that they are treated fairly in the doctoral programme or in employment, and less likely to report fair treatment by, and respect from, their co-workers. This extends to a reported lower availability of resources for women. Straightforward measures are recommended: monitor support, wellbeing, mentoring and progress of female academics and students; make the selection processes transparent; noting that both female and male representatives on recruitment committees may have unconscious bias in favour of men, provide unconscious bias training; and make the gender lens the responsibility of a dedicated person on each selection or allocation committee. We recommend replacing the assessment of publications using a count of the papers of an individual by nomination of her or his 5 best papers [11]. In addition, charters and accreditations have proved to be successful aids to a welcoming departmental atmosphere [12], and the exploration of the concept of gender budgeting, which has already been used in sub-Saharan Africa by governments [3], should be encouraged.

Comparison of the 2010 and 2018 surveys for physicists indicate that, for lower HDI countries, there is a slightly larger percentage of men in 2018 indicating that they do their own housework. This cannot be interpreted as a change, since the respondents may not be the same in the two surveys. However, the contributions of men in all aspects of improving the environment for women in physics are welcomed.

Acknowledgments

Figure 1 and tables 1 and 2 are adapted from the final report which appeared under a Creative Commons Attribution 4.0 International License. All authors were part of the project team. The funding for this project was provided by the ISC, IMU, IUPAC, IUPAP, IAU, IUBS, ICIAM, IUHPST, UNESCO, GenderInSITE, OWSD, and ACM⁷. The African Workshop was enabled by the African Institute of Mathematical Sciences and the ISC Regional Office for Africa. The authors thank their friends and colleagues across many countries who made this project possible.

References

- [1] Ivie R and Tesfaye T L 2012 *Physics Today* **65** 47–50 http://dx.doi.org/10.1063/PT.3.1439
- [2] Roy M-F et al. 2020 A Global Approach to the Gender Gap in Mathematical, Computing, and Natural Sciences: How to Measure It, How to Reduce It? (Berlin: IMU) DOI https://zenodo.org/record/3882609#.YQ u-4gzY2w [Accessed 9 June 2020]
- [3] Dlamini NJ 2021 Critical Sociology 474 583–590
- [4] Hellberg MA et al. 2004 Report of the International Panel appointed by the Department of Science and Technology, the National Research Foundation, and the SA Institute for Physics, (Shaping the Future of Physics in South Africa) (NRF: Pretoria)
- [5] Hazari Z, Sonnert G, Sadler P M and Shanahan M-C 2010 Journal of Research in Science Teaching 47 978–1003
- [6] Ivie R and White S 2020 Measuring and analyzing the gender gap in science through the global survey of scientists, in [2] (Berlin: IMU) Chapter 2 pp 39–81
- [7] World Economic Forum 2020 *The Global Gender Gap Index 2020* (Geneva: WEF) http://reports.weforum.org/global-gender-gap-report-2020/the-global-gender-gap-index-2020/ [8] tab to be corrected United Nations Development Programme 2018 *United Nations Human Development Index* (New York: UNDP) http://hdr.undp.org/en/content/human-development-index-hdi
- [8] White S and Ivie R 2021 Pure and Applied Chemistry https://doi.org/10.1515/pac-2021-0304
- [9] Valian V 1998 Why So Slow? The Advancement of Women (Cambridge Mass: The MIT Press)
- [10] Bjorkquist R, Gabrys B J and Gledhill I 2019 AIP Conference Proceedings 2109 040003
- [11] Working Group 5 IUPAP 2021 *The Waterloo Charter for Women in Physics* https://iupap.org/strategic-plan/diversity-in-physics-2/waterloo-charter-for-women-in-physics/
- [12] Ivie R and White S 2021 Global Survey of Scientists: Results for Physics. Presented at 7th Int. Conf. on Women in Physics 11-16 July 2021 Melbourne, Australia