# Structural, electronic and optical properties of gold nitrides

# Mohammed S H Suleiman<sup>1,2</sup> and Daniel P Joubert<sup>1</sup>

School of Physics, University of the Witwatersrand, Johannesburg, South Africa Department of Physics, Sudan University of Science and Technology, Khartoum, Sudan

E-mail: suleiman@aims.ac.za (M Suleiman)

Abstract. The atomic and electronic structures of AuN, AuN<sub>2</sub> and Au<sub>3</sub>N are investigated using first-principles density-functional theory (DFT). We studied cohesive energy vs. volume data for a wide range of possible structures of these nitrides. Obtained data was fitted to Birch-Murnaghan third-order equation of state (EOS) so as to identify the most likely candidates for the true crystal structure in this subset of the infinite parameter space, and to determine their equilibrium structural parameters. The analysis of the electronic properties was achieved by the calculations of the band structure and the total and partial density of states (DOS). Some possible pressure-induced structural and electronic phase transitions have been pointed out. Further, we performed  $G_0W_0$  calculations within the the random-phase approximation (RPA) to the dielectric tensor to investigate the optical spectra. Obtained results were compared with theory and with experiment.

#### 1. Introduction

In 2002, Siller and co-workers [1] reported direct observation of the formation the of  $Au_xN$  compound for the first time. Since then, single crystal and polycrystalline gold nitrides have been prepared with different methods [2, 3], and many theoretical [4, 5, 6, 7] and experimental [4, 8, 2, 9, 10] investigations on the structural and physical properties of gold nitride have been published. It turned out that gold nitride possesses interesting properties which may lead to potential practical applications [11].

So far, the most significant finding may be that of Šiller et. al [8] who, in 2005, reported the production of metallic large area gold nitride films which are  $\sim 50\%$  harder than pure gold films produced under similar conditions, making the gold nitride ideal for use in large-scale applications in coatings and in electronics. Moreover, the possibility of patterning gold nitride film surfaces by electron/photon beam lithography was confirmed [11].

From their experimental observations and ab initio calculations, Krishnamurthy et al. [4] suggested the possibility of formation of more than one gold nitride phase. Although theoretical calculations have predicted several possible structures for AuN, AuN<sub>2</sub> and Au<sub>3</sub>N, none of these agrees with experiment [2]. In the current first-principles study, we consider AuN, AuN<sub>2</sub> and Au<sub>3</sub>N formulas in possible crystal structures. AuN is investigated in the following nine structures: NaCl (B1) structure, CsCl (B2) structure, the hexagonal structure of BN (B<sub>k</sub>), the hexagonal structure of WC (B<sub>h</sub>), wurtzite structure (B4), cooperite structure (B17), and the face-centered orthorhombic structure of TlF (B24). AuN<sub>2</sub> was investigated in the following four structures: fluorite structure (C1), pyrite structure (C2), marcasite structure (C18), and

the simple monoclinc structure of  $CoSb_2$ . While for  $Au_3N$ , the following five structures were considered: the fcc structure of  $AlFe_3$  ( $Do_3$ ), the simple cubic structure of  $Cr_3Si$  (A15), the anti-ReO<sub>3</sub> structure ( $Do_9$ ), and the sc structure of  $Cu_3Au$  ( $L1_2$ ).

#### 2. Calculation methods

Our electronic structure calculations were based on spin density functional theory (SDFT) [12, 13] within the projector augmented wave (PAW) method [14, 15] in which scalar kinematic relativistic effects are incorporated via mass-velocity and Darwin corrections in the construction of the pseudo-potentials, as implemented in VASP package [16, 17]. In solving Kohn-Sham (KS) equations [18]

$$\left\{ -\frac{\hbar^2}{2m_e} \nabla^2 + \int d\mathbf{r}' \frac{n(\mathbf{r}')}{|\mathbf{r} - \mathbf{r}'|} + V_{ext}(\mathbf{r}) + V_{XC}^{\sigma, \mathbf{k}}[n(\mathbf{r})] \right\} \psi_i^{\sigma, \mathbf{k}}(\mathbf{r}) = \epsilon_i^{\sigma, \mathbf{k}} \psi_i^{\sigma, \mathbf{k}}(\mathbf{r}), \tag{1}$$

the pseudo part of the KS one-electron spin orbitals  $\psi_i^{\sigma,\mathbf{k}}(\mathbf{r})$  are expanded on a basis set of plane-waves (PWs) with energy cut-off  $E_{cut}=600$  eV.  $\Gamma$ -centered Monkhorst-Pack meshes [19] were used to sample the first Brillouin zone (BZ), and the Perdew-Burke-Ernzerhof (PBE) parametrization [20] of the generalized gradient approximation (GGA) [21] was used for the exchange-correlation (XC) potentials. For static calculations of the total electronic energy and the density of state (DOS), partial occupancies were set using the tetrahedron method with Blöchl corrections, while in the geometry relaxation, the smearing method of Methfessel-Paxton (MP) was followed.

To study the energy-volume E(V) equation of state (EOS), and to determine the equilibrium parameters of each structure, we make isotropic variations of the cell volume while ions with free internal parameters were allowed to search for local minima on the Born-Oppenheimer potential hyper-surface [22], following the implemented conjugate-gradient (CG) algorithm, until all Hellmann-Feynman force components [23] on each ion were smaller than  $1 \times 10^{-2} eV/Å$ . The obtained cohesive energies  $E_{coh}$ , as a function of volume V per atom, were fitted to a Birch-Murnaghan 3rd-order equation of state (EOS) [24], and the equilibrium volume  $V_0$ , the equilibrium cohesive energy  $E_0$ , the equilibrium bulk modulus  $B_0$  and its pressure derivative  $B'_0$  were determined by a least-squares method.

In order to improve the calculated electronic structure, and to investigate the optical spectra, we carried out  $G_0W_0$  calculations [25, 26] within the random-phase approximation (RPA) to the dielectric tensor. From the real  $\varepsilon_{re}(\omega)$  and the imaginary  $\varepsilon_{im}(\omega)$  parts of this frequency-dependent microscopic dielectric tensor we derive the frequency-dependent absorption coefficient  $\alpha(\omega)$ , reflectivity  $R(\omega)$ , refractive index  $n(\omega)$ , and energy-loss spectrum  $L(\omega)$ .

## 3. Results and discussions

## 3.1. Equation of states and structural properties

In Fig. (1),  $E_{coh}(V)$  curves are displayed. It is clear that the simple tetragonal structure of cooperite (B17) would be the energetically most stable structure of AuN (Fig. 1(a)). This structure was theoretically predicted to be the ground-state structure of PtN [27], and we found it to be the most stable structure of CuN as well [28]. Kanoun and Said [6] studied the E(V) EOS for AuN in the B1, B2, B3 and B4 structures. Within this parameter sub-space, the relative stabilities they arrived at agree in general with ours, however Fig. 1(a) shows that B4 is prefered against B3 and only at low pressures, while they predicted that B3 is always more stable than B4

In the AuN<sub>2</sub> series, the least symmetric simple CoSb<sub>2</sub> monoclinc structure is found to be the most stable (Fig. 1(b)). This agrees with the conclusion of Ref. [7] where it is suggested that

AuN<sub>2</sub> may be synthesized at extreme conditions (higher pressure and temperature) and/or it may have other Au:N stoichiometric ratios.

Fig. 1(c) shows that  $D0_9$  is the most stable in the studied  $Au_3N$  series.  $D0_9$  structure is known to be the structure of the synthesized  $Cu_3N$ . Krishnamurthy *et al.* [4] studied all these  $Au_3N$  structures and found  $D0_9$  to be the most stable. Yet, they identified a triclinic crystal structure with  $1.0 \ eV$  per  $Au_3N$  unit below that of  $D0_9$ .

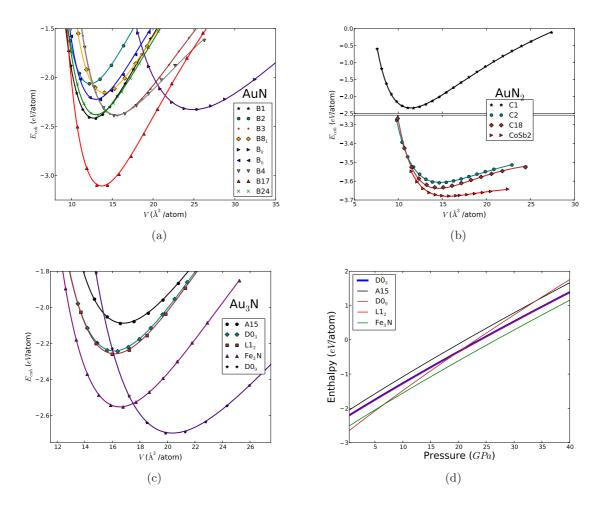


Figure 1: (Color online.) Cohesive energy  $E_{\rm coh}(eV/{\rm atom})$  versus atomic volume V (Å<sup>3</sup>/atom) for (a) AuN in nine different structural phases, (b) for AuN<sub>2</sub> in four different structural phases, (c) for Au<sub>3</sub>N in five different structural phases; (d) and enthalpy versus pressure for Au<sub>3</sub>N in the five structures.

In tabel 1, we present some of our obtained equilibrium structural parameters and compare them with some previous theoretical calculations.

#### 3.2. Pressure-induced phase transitions

Enthalpy-pressure relations for Au<sub>3</sub>N in the considered structures are displayed in Fig. (1(d)). A point at which enthalpies  $H = E_{coh}(V) + PV$  of two structures are equal defines the transition pressure  $P_t$ , where transition from the phase with higher enthalpy to the phase with lower enthalpy may occur.

**Table 1.** Calculated zero-pressure structural properties of some of the studied phases of AuN, AuN<sub>2</sub> and Au<sub>3</sub>N: Lattice constants  $(a(\mathring{A}), b(\mathring{A}), c(\mathring{A}) \text{ and } \beta(^{\circ}))$ , equilibrium atomic volume  $V_0(\mathring{A}^3/\text{atom})$ , cohesive energy  $E_{\text{coh}}(eV/\text{atom})$ , bulk modulus  $B_0$  (GPa) and its pressure derivative  $B'_0$ . The cited data are of previous DFT calculations.

Phase	a(Å)	b(Å)	c(Å)	β(°)	$V_0$ (Å <sup>3</sup> /atom)	$E_{\rm coh}(eV/{\rm atom})$	$B_0$ (GPa)	$B_0'$
AuN(B17)	3.149	_	5.543	_	13.74	-3.115	176.8	5.3
$AuN_2(CoSb_2)$	6.011	5.869	10.656	151.2	15.64	-3.679	12.0	9.0
	8.149 [ <b>7</b> ]	5.350 [ <b>7</b> ]	5.361 [ <b>7</b> ]	131.09 [ <b>7</b> ]	14.68 [ <b>7</b> ]	_	_	_
$AuN_2(C18)$	5.162	_	_	_	11.46	-2.346	195.1	4.9
	5.144 [ <b>5</b> ]	_	_	_	15.11 [ <b>7</b> ]	_	198 [ <b>5</b> ]	
$Au_3N(D0_9)$	4.335	_	_	_	20.38	-2.702	95.4	5.5
	4.239 [4]	_	_	_	_	_	_	_

Fig. (1(d)) shows that a transition from D0<sub>9</sub> phase to the Fe<sub>3</sub>N phase would take place at a very low pressure  $\sim 6.3$  GPa; and it is clear that the D0<sub>9</sub> phase is favourable only at low pressures below  $\sim 6.3$  GPa, while the Fe<sub>3</sub>N hexagonal structure of Ni<sub>3</sub>N is favoured at higher pressures. Fig. (1(d)) also reveals that L1<sub>2</sub> and D0<sub>3</sub> phases may co-exist over a wide range of pressure and that they are both favoured over D0<sub>9</sub> phase at pressures higher than  $\sim 20$  GPa, while A15 would be favoured over D0<sub>9</sub> only at pressures higher than  $\sim 33$  GPa.

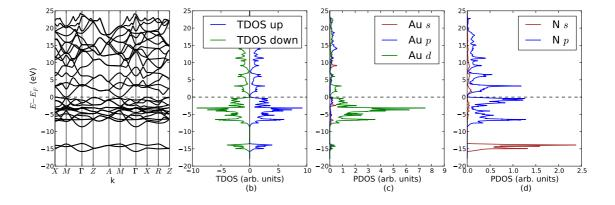


Figure 2: (Color online.) DFT calculated electronic structure for AuN in the B17 structure: (a) electronic band structure along the high-symmetry **k**-points. The coordinates of the labeled points w.r.t. the reciprocal lattice primitive vectors are: X(0.0, 0.5, 0.0), M(0.5, 0.5, 0.0),  $\Gamma(0.0, 0.0, 0.0)$ , Z(0.0, 0.0, 0.5), A(0.5, 0.5, 0.5) and R(0.0, 0.5, 0.5); (b) spin-projected total density of states (TDOS); (c) partial density of states (PDOS) of Au(s, p, d) orbitals in AuN; and (d) PDOS of N(s, p) orbitals in AuN.

#### 3.3. Electronic properties

The DFT(GGA) calculated electronic band structures for AuN(B17) and Au<sub>3</sub>N(D0<sub>9</sub>) and their corresponding total and partial DOS are displayed in Fig. 2 and Fig. 3, respectively. Although it might not be clear on the graph, AuN(B17) shows a very small 0.013 eV(X-M) indirect DFT band gap. Krishnamurthy  $et\ al.\ [4]$  predicted Au<sub>3</sub>N(D0<sub>9</sub>) to be an indirect band-gap semiconductor, but they did not give a value. Fig. 3 shows that it is indeed a semiconductor with an (R-X) indirect DFT band gap of 0.139 eV GGA value. According to the fact that

the produced gold nitrides are metallic, the  $D0_9$  structure may not be the true candidate for the most likely stoichiometry,  $Au_3N$ .

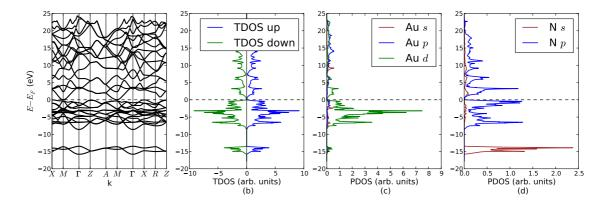


Figure 3: (Color online.) DFT calculated electronic structure for  $Au_3N$  in the  $D0_9$  structure: (a) electronic band structure along the high-symmetry **k**-points. The coordinates of the labeled points w.r.t. the reciprocal lattice basis vectors are: M(0.5, 0.5, 0.0),  $\Gamma(0.0, 0.0, 0.0)$ ,  $\Gamma(0.0, 0.0,$ 

## 3.4. Optical properties

Fig. 4 displays the real and the imaginary parts of the frequency-dependent dielectric function  $\varepsilon_{\text{RPA}}(\omega)$  of Au<sub>3</sub>N(D0<sub>9</sub>) and the corresponding derived optical constants within the visible spectrum. It is clear from the absorption coefficient  $\alpha(\omega)$  spectrum that  $G_0W_0$  calculations give a band gap of  $\sim 1~eV$ , which is a significant correction to the obtained DFT value.

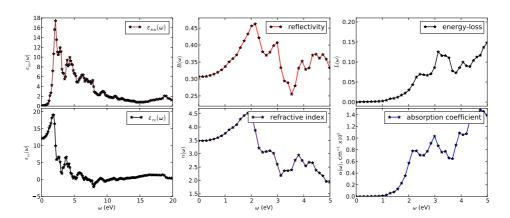


Figure 4: (Color online.) The real and the imaginary parts of the frequency-dependent dielectric function of and the corresponding optical constants of  $Au_3N(D0_9)$ .

#### 4. Summary

We have applied first-principles methods to investigate the structural, electronic and optical properties of some possible stoichiometries and crystal structures of gold nitrides. Obtained results show good agreement with previous studies.

## Acknowledgments

Suleiman would like to thank Dr. Mahlaga P. Molepo for his valuable discussions and support. Many thanks to Mr. Ross McIntosh for his comments.

#### References

- [1] Šiller L, Hunt M, Brown J, Coquel J M and Rudolf P 2002 Surface Science 513 78 82 ISSN 0039-6028 URL http://www.sciencedirect.com/science/article/pii/S0039602802011500
- [2] Alves L, Hase T P A, Hunt M R C, Brieva A C and Šiller L 2008 Journal of Applied Physics 104 113527 (pages 5) URL http://link.aip.org/link/?JAP/104/113527/1
- [3] Šiller L, Alves L, Brieva A, Butenko Y and Hunt M 2009 Topics in Catalysis **52**(11) 1604–1610 ISSN 1022-5528 10.1007/s11244-009-9281-6 URL http://dx.doi.org/10.1007/s11244-009-9281-6
- [4] Krishnamurthy S, Montalti M, Wardle M G, Shaw M J, Briddon P R, Svensson K, Hunt M R C and Šiller L 2004 Phys. Rev. B 70(4) 045414 URL http://link.aps.org/doi/10.1103/PhysRevB.70.045414
- [5] Yu R and Zhang X F 2005 Phys. Rev. B 72(5) 054103 URL http://link.aps.org/doi/10.1103/PhysRevB.72.054103
- [6] Kanoun M and Goumri-Said S 2007 Physics Letters A 362 73 83 ISSN 0375-9601 URL http://www.sciencedirect.com/science/article/pii/S0375960106015337
- [7] Chen W, Tse J and Jiang J 2010 Solid State Communications 150 181 186 ISSN 0038-1098 URL http://www.sciencedirect.com/science/article/pii/S0038109809006577
- [8] Šiller L, Peltekis N, Krishnamurthy S, Chao Y, Bull S J and Hunt M R C 2005 Applied Physics Letters 86 221912 (pages 3) URL http://link.aip.org/link/?APL/86/221912/1
- [9] Quintero J H, Ospina R, Crdenas O O, Alzate G I and Devia A 2008 Physica Scripta 2008 014013 URL http://stacks.iop.org/1402-4896/2008/i=T131/a=014013
- [10] Brieva A C, Alves L, Krishnamurthy S and Siller L 2009 Journal of Applied Physics 105 054302 (pages 4) URL http://link.aip.org/link/?JAP/105/054302/1
- [11] Butenko Y, Alves L, Brieva A, Yang J, Krishnamurthy S and Šiller L 2006 Chemical Physics Letters 430 89 92 ISSN 0009-2614 URL http://www.sciencedirect.com/science/article/pii/S0009261406012577
- [12] von Barth U and Hedin L 1972 Journal of Physics C: Solid State Physics 5 1629-1642 URL http://iopscience.iop.org/0022-3719/5/13/012/
- [13] Pant M and Rajagopal A 1972 Solid State Communications 10 1157 1160 ISSN 0038-1098 URL http://www.sciencedirect.com/science/article/pii/0038109872909349
- [14] Blöchl P E 1994 Physical Review B 50(24) 17953-17979 URL http://link.aps.org/doi/10.1103/PhysRevB.50.17953
- [15] Kresse G and Joubert D P 1999 Physical Review B **59**(3) 1758–1775 URL http://link.aps.org/doi/10.1103/PhysRevB.59.1758
- [16] Kresse G and Hafner J 1993 *Physical Review B* **47**(1) 558-561 URL http://link.aps.org/doi/10.1103/PhysRevB.47.558
- [17] Kresse G and Hafner J 1994 *Physical Review B* **49**(20) 14251-14269 URL http://link.aps.org/doi/10.1103/PhysRevB.49.14251
- [18] Kohn W and Sham L J 1965 *Physical Review* **140**(4A) A1133-A1138 URL http://link.aps.org/doi/10.1103/PhysRev.140.A1133
- [19] Monkhorst H J and Pack J D 1976 Physical Review B 13(12) 5188-5192 URL http://link.aps.org/doi/10.1103/PhysRevB.13.5188
- [20] Perdew J P, Burke K and Ernzerhof M 1996 Physical Review Letters 77(18) 3865-3868 URL http://link.aps.org/doi/10.1103/PhysRevLett.77.3865
- $[21] \ \ Becke\ A\ D\ 1988\ Physical\ Review\ A\ {\bf 38} (6)\ 3098-3100\ URL\ {\tt http://link.aps.org/doi/10.1103/PhysRevA.38.3098}$
- [22] Born M and Oppenheimer J R 1927 Annalen der Physik 84 457–484
- $[23] \ \ Feynman \ R \ P \ 1939 \ \textit{Physical Review } \textbf{56} (4) \ 340-343 \ \ URL \ \texttt{http://link.aps.org/doi/10.1103/PhysRev.56.340} \\$
- [24] Birch F 1947 Physical Review 71(11) 809-824 URL http://link.aps.org/doi/10.1103/PhysRev.71.809
- [25] Hedin L 1965 Phys. Rev. 139(3A) A796-A823 URL http://link.aps.org/doi/10.1103/PhysRev.139.A796
- [26] Shishkin M and Kresse G 2006 Phys. Rev. B **74**(3) 035101 URI http://link.aps.org/doi/10.1103/PhysRevB.74.035101
- [27] von Appen J, Lumey M W and Dronskowski R 2006 Angewandte Chemie International Edition 45 4365–4368 ISSN 1521-3773 URL http://dx.doi.org/10.1002/anie.200600431
- [28] Suleiman M S H, Joubert D P and Molepo M P 2012 A theoretical investigation of structural, electronic and optical properties of bulk copper nitrides unpublished